

- Ideal for 916.50 MHz Transmitters
- Very Low Insertion Loss
- Quartz Stability
- Rugged, Hermetic, Low Profile TO-39 Package

**SR916** 

Absolute Maximum Rating (Ta=25°C)							
Parameter		Rating	Unit				
CW RF Power Dissipation	Р	0	dBm				
DC Voltage	$V_{DC}$	±30	V				
Operating Temperature Range	$T_{A}$	-10 ~ +60	°C				
Storage Temperature Range	$\mathcal{T}_{stg}$	-40 ~ +85	°C				

Electronic Characteristics							
	Parameter	Sym	Minimum	Typical	Maximum	Unit	
Frequency (25°C)	Nominal Frequency	$f_C$	NS	916.50	NS	MHz	
	Tolerance from 916.50 MHz	$\Delta f_{C}$	-	-	± 150	KHz	
Insertion Loss		IL	-	1.2	1.8	dB	
Quality Factor	Unloaded Q-Value	$Q_U$	-	11,500	-	-	
	$50\Omega$ Loaded Q-Value	$Q_L$	-	1,500	-	-	
Temperature Stability	Turnover Temperature	To	25	-	55	°C	
	Turnover Frequency	f <sub>O</sub>	-	fc	-	KHz	
	Frequency Temperature Coefficient	FTC	-	-0.032	-	ppm/°C2	
Frequency Aging	Absolute Value during the First Year	$ f_A $	-	-	10	ppm/yr	
DC Insulation Resistance Between any Two Pins		-	1.0	-	-	ΜΩ	
RF Equivalent RLC Model	Motional Resistance	$R_{M}$	-	15.0	23.0	Ω	
	Motional Inductance	$L_{M}$	-	29.9707	-	μН	
	Motional Capacitance	C <sub>M</sub>	-	1.0072	-	fF	
	Pin 1 to Pin 2 Static Capacitance	Co	2.00	2.25	2.50	pF	

NS = Not Specified

### Notes:

- 1. The center frequency,  $f_{\text{C}}$ , is measured at the minimum IL point with the resonator in the  $50\Omega$  test system.
- 2. Unless noted otherwise, case temperature  $T_C = +25$ °C  $\pm$  2°C.
- 3. Frequency aging is the change in  $f_C$  with time and is specified at +65°C or less. Aging may exceed the specification for prolonged temperatures above +65°C. Typically, aging is greatest the first year after manufacture, decreasing in subsequent years.
- Turnover temperature, T<sub>0</sub>, is the temperature of maximum (or turnover) frequency, f<sub>0</sub>. The nominal frequency at any case temperature, T<sub>C</sub>, may be calculated from: f = f<sub>0</sub> [1 - FTC (T<sub>0</sub> - T<sub>C</sub>)<sup>2</sup>].
- 5. This equivalent RLC model approximates resonator performance near the resonant frequency and is provided for reference only. The capacitance  $C_0$  is the measured static (nonmotional) capacitance between Pin1 and Pin2. The measurement includes case parasitic capacitance.

- 6. Derived mathematically from one or more of the following directly measured parameters:  $f_C$ , IL, 3 dB bandwidth,  $f_C$  versus  $T_C$ , and  $C_0$ .
- The specifications of this device are based on the test circuit shown above and subject to change or obsolescence without notice.
- Typically, equipment utilizing this device requires emissions testing and government approval, which is the responsibility of the equipment manufacturer.
- Our liability is only assumed for the Surface Acoustic Wave (SAW)
  component(s) per se, not for applications, processes and circuits
  implemented within components or assemblies.
- For questions on technology, prices and delivery please contact our sales offices or e-mail to sales@vanlong.com.

Phone: +86 (10) 5820-3910

Fax: +86 (10) 5820-3915

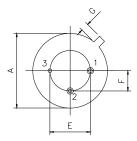
Email: sales@vanlong.com

Web: http://www.vanlong.com



### Package Dimensions (TO-39)





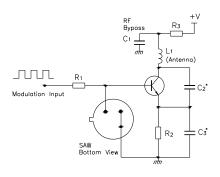
### Marking



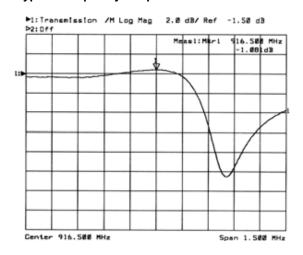
Ink Marking Color: Black or Blue

# **Typical Application Circuit**

Low Power Transmitter Application



## **Typical Frequency Response**



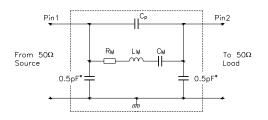
#### **Electrical Connections**

Terminals	Connection		
1	Input/ Output		
2	Output/ Input		
3	Case-Ground		

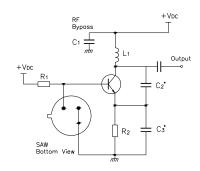
#### **Package Dimensions**

Nom (mm)		
Min	Max	
9.10	9.50	
3.20	3.60	
2.80	3.20	
Ф0.25	Ф0.65	
4.98	5.18	
2.54 Nominal		
0.4	0.5	
	Min 9.10 3.20 2.80 Φ0.25 4.98 2.54 N	

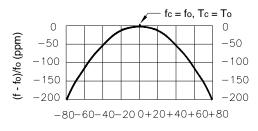
## **Equivalent LC Model and Test Circuit**



### **Local Oscillator Application**



## **Temperature Characteristics**



 $\Delta T = Tc - To (°C)$ 

The curve shown above accounts for resonator contribution only and does not include oscillator temperature characteristics.

Phone: +86 (10) 5820-3910

Fax: +86 (10) 5820-3915

Email: sales@vanlong.com

Web: http://www.vanlong.com