311.00 MHz One-Port SAW Resonator

VANLONG

- Ideal for 311.00 MHz Transmitters
- Very Low Insertion Loss
- Quartz Stability
- Rugged, Hermetic, Low Profile TO-39 Package

SR311

| Absolute Maximum Rating (Ta=25°C) | | | | | | |
|-----------------------------------|-----------------|-----------|------|--|--|--|
| Parameter | | Rating | Unit | | | |
| CW RF Power Dissipation | Р | 0 | dBm | | | |
| DC Voltage | V _{DC} | ±30 | V | | | |
| Operating Temperature Range | T _A | -10 ~ +60 | °C | | | |
| Storage Temperature Range | $T_{\rm stg}$ | -40 ~ +85 | °C | | | |

| Electronic Characteristics | | | | | | |
|---|--------------------------------------|----------------|---------|----------|---------|---------------------|
| | Parameter | Sym | Minimum | Typical | Maximum | Unit |
| Frequency (25°C) | Nominal Frequency | f _C | NS | 311.00 | NS | MHz |
| | Tolerance from 311.00 MHz | Δf_C | - | - | ± 75 | KHz |
| Insertion Loss | | IL | - | 1.5 | 2.2 | dB |
| Quality Factor | Unloaded Q-Value | Q _U | - | 12,500 | - | - |
| | 50 Ω Loaded Q-Value | Q_L | - | 1,800 | - | - |
| Temperature Stability | Turnover Temperature | To | 25 | - | 55 | °C |
| | Turnover Frequency | fo | - | fc | - | KHz |
| | Frequency Temperature Coefficient | FTC | - | -0.032 | - | ppm/°C ² |
| Frequency Aging | Absolute Value during the First Year | f_ | - | - | 10 | ppm/yr |
| DC Insulation Resistance Between any Two Pins | | - | 1.0 | - | - | MΩ |
| RF Equivalent RLC Model | Motional Resistance | R _M | - | 19 | 29 | Ω |
| | Motional Inductance | L _M | - | 120.3114 | - | μH |
| | Motional Capacitance | C_M | - | 2.1240 | - | fF |
| | Pin 1 to Pin 2 Static Capacitance | Co | 2.45 | 2.75 | 3.05 | pF |

NS = Not Specified

Notes:

- 1. The center frequency, f_{C} , is measured at the minimum IL point with the resonator in the 50 Ω test system.
- 2. Unless noted otherwise, case temperature $T_C = +25^{\circ}C \pm 2^{\circ}C$.
- 3. Frequency aging is the change in f_c with time and is specified at +65°C or less. Aging may exceed the specification for prolonged temperatures above +65°C. Typically, aging is greatest the first year after manufacture, decreasing in subsequent years.
- 4. Turnover temperature, T_0 , is the temperature of maximum (or turnover) frequency, f_0 . The nominal frequency at any case temperature, T_c, may be calculated from: $f = f_0 [1 FTC (T_0 T_c)^2]$.
- 5. This equivalent RLC model approximates resonator performance near the resonant frequency and is provided for reference only. The capacitance C_0 is the measured static (nonmotional) capacitance between Pin1 and Pin2. The measurement includes case parasitic capacitance.

- 6. Derived mathematically from one or more of the following directly measured parameters: f_C , *IL*, 3 dB bandwidth, f_C versus T_C , and C_0 .
- 7. The specifications of this device are based on the test circuit shown above and subject to change or obsolescence without notice.
- 8. Typically, equipment utilizing this device requires emissions testing and government approval, which is the responsibility of the equipment manufacturer.
- Our liability is only assumed for the Surface Acoustic Wave (SAW) component(s) per se, not for applications, processes and circuits implemented within components or assemblies.
- 10. For questions on technology, prices and delivery please contact our sales offices or e-mail to sales@vanlong.com.

Phone: +86 10 6301 4184

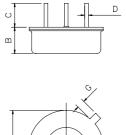
Fax: +86 10 6301 9167

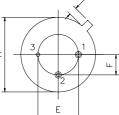
Email: sales@vanlong.com

311.00 MHz One-Port SAW Resonator



Package Dimensions (TO-39)





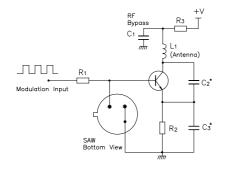
Marking



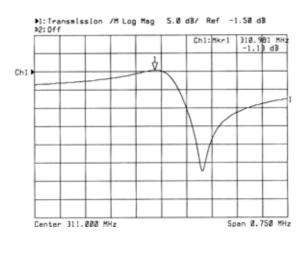
Ink Marking Color: Black or Blue

Typical Application Circuit

Low Power Transmitter Application



Typical Frequency Response



Phone: +86 10 6301 4184

© 2004 by Vanlong Technology Co., Ltd.

Fax: +86 10 6301 9167

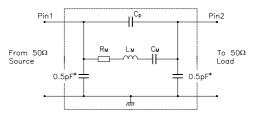
Electrical Connections

| Terminals | Connection | |
|-----------|---------------|--|
| 1 | Input/ Output | |
| 2 | Output/ Input | |
| 3 | Case-Ground | |

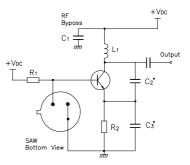
Package Dimensions

| Dimensions | Nom (mm) | | |
|------------|--------------|-------|--|
| | Min | Max | |
| A | 9.10 | 9.50 | |
| В | 3.20 | 3.60 | |
| С | 2.80 | 3.20 | |
| D | Ф0.25 | Φ0.65 | |
| E | 4.98 | 5.18 | |
| F | 2.54 Nominal | | |
| G | 0.4 | 0.5 | |

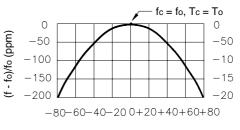
Equivalent LC Model and Test Circuit



Local Oscillator Application



Temperature Characteristics



 $\Delta T = Tc - To (°C)$

The curve shown above accounts for resonator contribution only and does not include oscillator temperature characteristics.

Email: sales@vanlong.com

SR311